Date \_\_\_\_\_

## Lesson 1: The Relationship of Addition and Subtraction

\_\_\_\_\_

#### **Exit Ticket**

- 1. Draw tape diagrams to represent each of the following number sentences.
  - a. 3 + 5 5 = 3

b. 8 - 2 + 2 = 8

- 2. Fill in each blank.
  - a.  $65 + \_\_\_ 15 = 65$
  - b. \_\_\_\_\_ + g g = k
  - c.  $a + b \underline{\qquad} = a$
  - d. 367 93 + 93 =\_\_\_\_



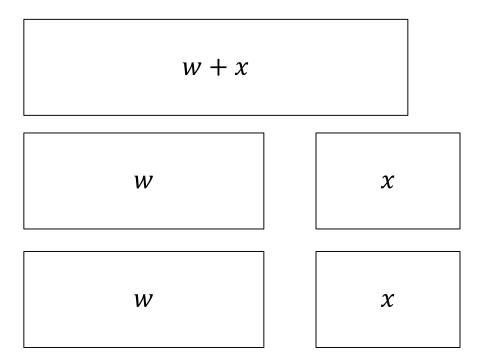
Lesson 1: Date:

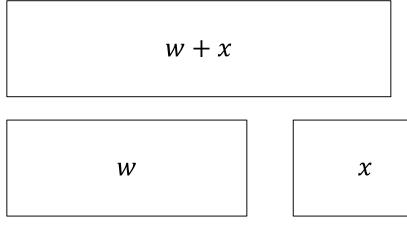
The Relationship of Addition and Subtraction 10/22/14
















Lesson 1: Date:

The Relationship of Addition and Subtraction 10/22/14









Lesson 1: Date:

The Relationship of Addition and Subtraction 10/22/14





Date \_\_\_\_\_

## Lesson 2: The Relationship of Multiplication and Division

\_\_\_\_\_

#### **Exit Ticket**

- 1. Fill in the blank to make each equation true.
  - a.  $12 \div 3 \times \_\_\_ = 12$
  - b.  $f \times h \div h =$ \_\_\_\_
  - c.  $45 \times \_\_\_ \div 15 = 45$
  - d.  $\_$   $\div r \times r = p$
- 2. Draw a series of tape diagrams to represent the following number sentences.
  - a.  $12 \div 3 \times 3 = 12$

b.  $4 \times 5 \div 5 = 4$ 







Lesson 2:

Date:

Number Correct: \_\_\_\_\_

### **Division of Fractions I—Round 1**

**Directions:** Determine the quotient of the fractions.

1.	$\frac{1}{2} \div \frac{3}{5}$
2.	$\frac{5}{6} \div \frac{1}{5}$ $\frac{3}{7} \div \frac{6}{11}$
3.	$\frac{3}{7} \div \frac{6}{11}$
4.	$\frac{2}{5} \div \frac{8}{9}$
5.	$\frac{1}{6} \div \frac{9}{10}$
6.	$\frac{11}{12} \div \frac{8}{9}$
7.	$\frac{5}{6} \div \frac{10}{13}$
8.	$\frac{7}{8} \div \frac{13}{15}$
9.	$\frac{3}{5} \div \frac{7}{9}$
10.	$\frac{14}{17} \div \frac{13}{20}$
11.	$3\frac{1}{2} \div 4\frac{4}{5}$
12.	$6\frac{1}{5} \div 6\frac{3}{4}$
13.	$2\frac{1}{4} \div 3\frac{1}{8}$
14.	$1\frac{3}{5} \div \frac{7}{8}$
15.	$\frac{1}{5} \div 4\frac{1}{2}$

16.	$6\frac{7}{8} \div 11\frac{2}{3}$	
17.	$5\frac{5}{6} \div 3\frac{1}{2}$	
18.	$10\frac{5}{8} \div 12\frac{3}{7}$	
19.	$9\frac{1}{3} \div 8\frac{2}{5}$	
20.	$\frac{3}{4} \div 6\frac{7}{10}$	
21.	$2\frac{1}{3} \div 3\frac{5}{6}$	
22.	$2\frac{4}{5} \div 7\frac{9}{10}$	
23.	$5\frac{8}{9} \div 3\frac{3}{5}$	
24.	$12\frac{5}{9} \div 5$	
25.	$1\frac{5}{6} \div 2\frac{6}{7}$	
26.	$10 \div 5\frac{8}{9}$	
27.	$14\frac{3}{5} \div 10$	
28.	$7\frac{9}{11} \div 1\frac{9}{10}$	
29.	$15\frac{2}{3} \div 24$	
30.	$32 \div 12\frac{6}{7}$	



10/22/14

The Relationship of Multiplication and Division



Lesson 2:

10/22/14

Date:

COMMON CORE

### **Division of Fractions I—Round 2**

**Directions:** Determine the quotient of the fractions.

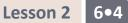
1.	$\frac{1}{2} \div \frac{3}{4}$	
2.	$\frac{\frac{1}{2} \div \frac{3}{4}}{\frac{3}{5} \div \frac{1}{7}}$	
3.	$\frac{5}{6} \div \frac{1}{8}$ $\frac{3}{8} \div \frac{5}{9}$	
4.	$\frac{3}{8} \div \frac{5}{9}$	
5.	$\frac{1}{4} \div \frac{2}{5}$	
6.	$\frac{\frac{1}{4} \div \frac{2}{5}}{\frac{7}{8} \div \frac{9}{10}}$	
7.	$\frac{\frac{8}{11} \div \frac{4}{5}}{\frac{5}{6} \div \frac{7}{12}}$	
8.	$\frac{5}{6} \div \frac{7}{12}$	
9.	$\frac{3}{4} \div \frac{8}{9}$	
10.	$\frac{7}{11} \div \frac{4}{7}$	
11.	$1\frac{3}{4} \div \frac{1}{2}$	
12.	$\frac{1}{10} \div 2\frac{3}{4}$	
13.	$5\frac{2}{3}\div\frac{7}{9}$	
14.	$\frac{5}{6} \div 6\frac{1}{2}$	
15.	$\frac{6}{7} \div 2\frac{1}{3}$	

16.	$\frac{7}{8} \div 2\frac{1}{4}$	
17.	$\frac{3}{4} \div 2\frac{3}{5}$	
18.	$4\frac{1}{5} \div 2\frac{1}{3}$	
19.	$4\frac{3}{8} \div \frac{2}{7}$	
20.	$\frac{4}{5} \div 2\frac{1}{8}$	
21.	$1\frac{1}{2} \div 3\frac{5}{6}$	
22.	$3\frac{2}{3} \div 2\frac{1}{4}$	
23.	$4\frac{3}{5} \div 1\frac{3}{4}$	
24.	$7\frac{1}{2} \div 6\frac{1}{3}$	
25.	$3\frac{4}{5} \div 2\frac{9}{10}$	
26.	$3\frac{5}{6} \div 2\frac{1}{2}$	
27.	$3\frac{3}{4} \div 4\frac{1}{8}$	
28.	$5 \div 4\frac{5}{6}$	
29.	$3\frac{1}{4} \div 2$	
30.	$8 \div 5\frac{1}{3}$	



The Relationship of Multiplication and Division

(cc) BY-NC-SA This work is licensed under a Creative Commons Attribution-NonCommercial-ShareAlike 3.0 Unported License.



Number Correct: \_\_\_\_\_

Improvement: \_\_\_\_\_

Date \_\_\_\_\_

# Lesson 3: The Relationship of Multiplication and Addition

#### **Exit Ticket**

Write an equivalent expression to show the relationship of multiplication and addition.

1. 8 + 8 + 8 + 8 + 8 + 8 + 8 + 8 + 8 + 8

2.  $4 \times 9$ 

3. 6 + 6 + 6

4. 7h

5. j + j + j + j + j

6. u + u + u + u + u + u + u + u + u + u



Lesson 3: Date:

The Relationship of Multiplication and Addition 10/22/14





## Lesson 4: The Relationship of Division and Subtraction

**Exit Ticket** 

1. Represent  $56 \div 8 = 7$  using subtraction. Explain your reasoning.

2. Explain why  $30 \div x = 6$  is the same as 30 - x - x - x - x - x - x = 0. What is the value of x in this example?

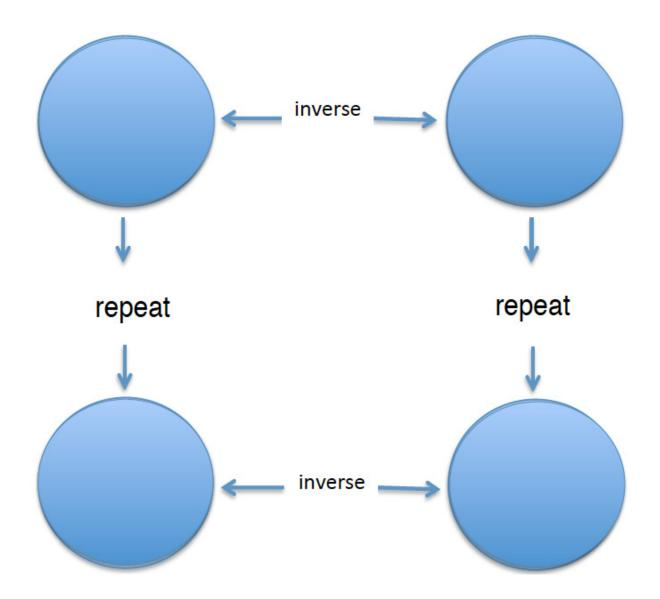








#### **Graphic Organizer Reproducible**





Lesson 4: Date: The Relationship of Division and Subtraction 10/23/14



Lesson 5 6•4

Name \_\_\_\_\_

Date				

### Lesson 5: Exponents

**Exit Ticket** 

1. What is the difference between 6z and  $z^6$ ?

2. Write  $10^3$  as a multiplication expression having repeated factors.

3. Write  $8 \times 8 \times 8 \times 8$  using exponents.





engage<sup>ny</sup>

Date:

Lesson 6 **6**•**4** 

Name \_\_\_\_\_

Date \_\_\_\_\_

### Lesson 6: The Order of Operations

**Exit Ticket** 

1. Evaluate this expression:  $39 \div (2+1) - 2 \times (4+1)$ .

2. Evaluate this expression:  $12 \times (3 + 2^2) \div 2 - 10$ .

3. Evaluate this expression:  $12 \times (3+2)^2 \div 2 - 10$ .



Date:

© 2014 Common Core, Inc. Some rights reserved. commoncore.org





engage<sup>ny</sup>

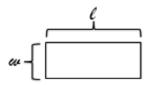
Lesson 7 6•4

Name \_\_\_\_\_

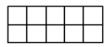
## **Lesson 7: Replacing Letters with Numbers**

### **Exit Ticket**

1. In the drawing below, what do the letters *l* and *w* represent?



- 2. What does the expression l + w + l + w represent?
- 3. What does the expression  $l \cdot w$  represent?
- 4. The rectangle below is congruent to the rectangle shown in Problem 1. Use this information to evaluate the expressions from Problems 2 and 3.





Replacing Letters with Numbers 10/23/14





This work is licensed under a <u>Creative Commons Attribution-NonCommercial-ShareAlike 3.0 Unported License</u>.



Date	

### **Lesson 8: Replacing Numbers with Letters**

#### **Exit Ticket**

1. State the commutative property of addition, and provide an example using two different numbers.

2. State the commutative property of multiplication, and provide an example using two different numbers.

3. State the additive property of zero, and provide an example using any other number.

4. State the multiplicative identity property of one, and provide an example using any other number.



Replacing Numbers with Letters 10/23/14





This work is licensed under a <u>Creative Commons Attribution-NonCommercial-ShareAlike 3.0 Unported License.</u>

Lesson 8:

Date:

COMMON CORE Number Correct: \_\_\_\_\_

#### **Division of Fractions II–Round 1**

**Directions:** Determine the quotient of the fractions.

1.	$\frac{4}{10} \div \frac{2}{10}$
2.	$\frac{9}{12} \div \frac{3}{12}$
3.	$\frac{6}{10} \div \frac{4}{10}$
4.	$\frac{2}{8} \div \frac{3}{8}$
5.	$\frac{2}{7} \div \frac{6}{7}$
6.	$\frac{11}{9} \div \frac{8}{9}$
7.	$\frac{5}{13} \div \frac{10}{13}$
8.	$\frac{7}{8} \div \frac{13}{16}$
9.	$\frac{3}{5} \div \frac{7}{10}$
10.	$\frac{9}{30} \div \frac{3}{5}$
11.	$\frac{1}{3} \div \frac{4}{5}$
12.	$\frac{2}{5} \div \frac{3}{4}$
13.	$\frac{3}{4} \div \frac{5}{9}$
14.	$\frac{4}{5} \div \frac{7}{12}$
15.	$\frac{3}{8} \div \frac{5}{2}$

16.	$3\frac{1}{8} \div \frac{2}{3}$	
17.	$1\frac{5}{6} \div \frac{1}{2}$	
18.	$\frac{5}{8} \div 2\frac{3}{4}$	
19.	$\frac{1}{3} \div 1\frac{4}{5}$	
20.	$\frac{3}{4} \div 2\frac{3}{10}$	
21.	$2\frac{1}{5} \div 1\frac{1}{6}$	
22.	$2\frac{4}{9} \div 1\frac{3}{5}$	
23.	$1\frac{2}{9} \div 3\frac{2}{5}$	
24.	$2\frac{2}{3} \div 3$	
25.	$1\frac{3}{4} \div 2\frac{2}{5}$	
26.	$4 \div 1\frac{2}{9}$	
27.	$3\frac{1}{5} \div 6$	
28.	$2\frac{5}{6} \div 1\frac{1}{3}$	
29.	$10\frac{2}{3} \div 8$	
30.	$15 \div 2\frac{3}{5}$	



Replacing Numbers with Letters

10/23/14

This work is licensed under a <u>Creative Commons Attribution-NonCommercial-ShareAlike 3.0 Unported License.</u>



Lesson 8:

Date:

### **Division of Fractions II–Round 2**

**Directions:** Determine the quotient of the fractions.

1.	$\frac{10}{2} \div \frac{5}{2}$
2.	$\frac{6}{5} \div \frac{3}{5}$
3.	$\frac{10}{7} \div \frac{2}{7}$
4.	$\frac{3}{8} \div \frac{5}{8}$
5.	$\frac{1}{4} \div \frac{3}{12}$
6.	$\frac{7}{5} \div \frac{3}{10}$
7.	$\frac{8}{15} \div \frac{4}{5}$
8.	$\frac{5}{6} \div \frac{5}{12}$
9.	$\frac{3}{5} \div \frac{7}{9}$
10.	$\frac{3}{10} \div \frac{3}{9}$
11.	$\frac{3}{4} \div \frac{7}{9}$
12.	$\frac{7}{10} \div \frac{3}{8}$
13.	$4 \div \frac{4}{9}$
14.	$\frac{5}{8} \div 7$ $9 \div \frac{2}{3}$
15.	$9 \div \frac{2}{3}$

16.	$\frac{5}{8} \div 1\frac{3}{4}$	
17.	$\frac{1}{4} \div 2\frac{2}{5}$	
18.	$2\frac{3}{5} \div \frac{3}{8}$	
19.	$1\frac{3}{5} \div \frac{2}{9}$	
20.	$4 \div 2\frac{3}{8}$	
21.	$1\frac{1}{2} \div 5$	
22.	$3\frac{1}{3} \div 1\frac{3}{4}$	
23.	$2\frac{2}{5} \div 1\frac{1}{4}$	
24.	$3\frac{1}{2} \div 2\frac{2}{3}$	
25.	$1\frac{4}{5} \div 2\frac{3}{4}$	
26.	$3\frac{1}{6} \div 1\frac{3}{5}$	
27.	$3\frac{3}{5} \div 2\frac{1}{8}$	
28.	$5 \div 1\frac{1}{6}$	
29.	$3\frac{3}{4} \div 5\frac{1}{2}$	
30.	$4\frac{2}{3} \div 5\frac{1}{4}$	



Lesson 8 6•4

Number Correct: \_\_\_\_\_

Improvement: \_\_\_\_\_

Replacing Numbers with Letters

10/23/14



### **Lesson 9: Writing Addition and Subtraction Expressions**

**Exit Ticket** 

1. Write an expression showing the sum of 8 and a number f.

2. Write an expression showing 5 less than the number k.

3. Write an expression showing the sum of a number *h* and a number *w* minus 11.







Date \_\_\_\_\_

# Lesson 10: Writing and Expanding Multiplication Expressions

#### **Exit Ticket**

- 1. Rewrite the expression in standard form (use the fewest number of symbols and characters possible).
  - a.  $5g \cdot 7h$

b.  $3 \cdot 4 \cdot 5 \cdot m \cdot n$ 

- 2. Name the parts of the expression. Then, write in expanded form.
  - a. 14*b*

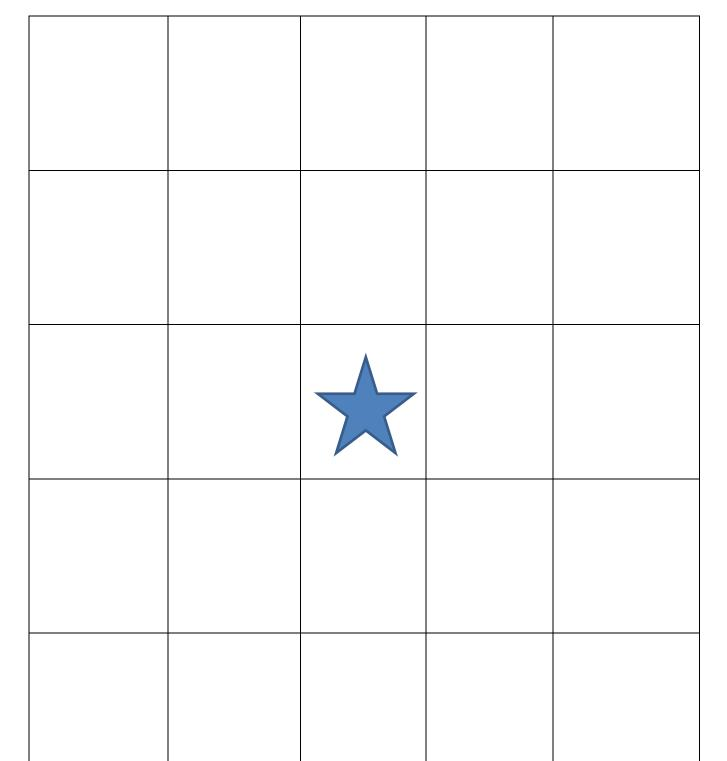
b. 30*jk* 



Writing and Expanding Multiplication Expressions 10/23/14









Writing and Expanding Multiplication Expressions 10/23/14







 $2 \bullet 5 \bullet m$ 

45 <i>mp</i>	40p		24 <i>m</i>	$2 \bullet 3 \bullet 3 \bullet p \bullet t$
	$2 \bullet 7 \bullet m \bullet p$			11mp
28pt			22 <i>mp</i>	$2 \bullet 2 \bullet 3 \bullet 3 \bullet m$
27 <i>mp</i>		5mpt		45mpt



Lesson 10: Date:

Writing and Expanding Multiplication Expressions 10/23/14







35mpt

22*mp* 

 $2 \bullet 5 \bullet m \mid 2 \bullet 2 \bullet 3 \bullet 3 \bullet m$ 28pt

40*p* 

	45 <i>mp</i>		35mpt
24m		45mpt	27 <i>mp</i>
$2 \bullet 7 \bullet m \bullet p$	5mpt	11mp	$2 \bullet 3 \bullet 3 \bullet p \bullet t$



Lesson 10: Date:

Writing and Expanding Multiplication Expressions 10/23/14







Lesson 10 6•4

45 <i>mp</i>	40p			24 <i>m</i>
$2 \bullet 3 \bullet 3 \bullet p \bullet t$	5mpt	22 <i>mp</i>		
11 <i>mp</i>			45mpt	$2 \bullet 2 \bullet 3 \bullet 3 \bullet m$
	27 <i>mp</i>	$2 \bullet 7 \bullet m \bullet p$		28pt
	$2 \bullet 5 \bullet m$		35mpt	



Writing and Expanding Multiplication Expressions 10/23/14



Lesson 11 6•4

Name \_\_\_\_\_

### **Lesson 11: Factoring Expressions**

**Exit Ticket** 

Use greatest common factor and the distributive property to write equivalent expressions in factored form.

1. 2x + 8y

2. 13ab + 15ab

3. 20g + 24h





This work is licensed under a



Lesson 11 **6**●**4** 

Number Correct: \_\_\_\_\_

#### **Greatest Common Factor–Round 1**

Directions: Determine the greatest common factor of each pair of numbers.

1.	GCF of 10 and 50		16.	GCF of 45 and 72
2.	GCF of 5 and 35		17.	GCF of 28 and 48
3.	GCF of 3 and 12		18.	GCF of 44 and 77
4.	GCF of 8 and 20		19.	GCF of 39 and 66
5.	GCF of 15 and 35		20.	GCF of 64 and 88
6.	GCF of 10 and 75		21.	GCF of 42 and 56
7.	GCF of 9 and 30		22.	GCF of 28 and 42
8.	GCF of 15 and 33		23.	GCF of 13 and 91
9.	GCF of 12 and 28		24.	GCF of 16 and 84
10.	GCF of 16 and 40		25.	GCF of 36 and 99
11.	GCF of 24 and 32		26.	GCF of 39 and 65
12.	GCF of 35 and 49		27.	GCF of 27 and 87
13.	GCF of 45 and 60		28.	GCF of 28 and 70
14.	GCF of 48 and 72		29.	GCF of 26 and 91
15.	GCF of 50 and 42		30.	GCF of 34 and 51
		_		

16.	GCF of 45 and 72
17.	GCF of 28 and 48
18.	GCF of 44 and 77
19.	GCF of 39 and 66
20.	GCF of 64 and 88
21.	GCF of 42 and 56
22.	GCF of 28 and 42
23.	GCF of 13 and 91
24.	GCF of 16 and 84
25.	GCF of 36 and 99
26.	GCF of 39 and 65
27.	GCF of 27 and 87
28.	GCF of 28 and 70
29.	GCF of 26 and 91
30.	GCF of 34 and 51







Lesson 11 **6**●**4** 

Number Correct: \_\_\_\_\_

Improvement: \_\_\_\_\_

### **Greatest Common Factor–Round 2**

Directions: Determine the greatest common factor of each pair of numbers.

1.	GCF of 20 and 80		16.	GCF of 33 and 99	
2.	GCF of 10 and 70		17.	GCF of 38 and 76	
3.	GCF of 9 and 36		18.	GCF of 26 and 65	
4.	GCF of 12 and 24		19.	GCF of 39 and 48	
5.	GCF of 15 and 45		20.	GCF of 72 and 88	
6.	GCF of 10 and 95		21.	GCF of 21 and 56	
7.	GCF of 9 and 45		22.	GCF of 28 and 52	
8.	GCF of 18 and 33		23.	GCF of 51 and 68	
9.	GCF of 12 and 32		24.	GCF of 48 and 84	
10.	GCF of 16 and 56		25.	GCF of 21 and 63	
11.	GCF of 40 and 72		26.	GCF of 64 and 80	
12.	GCF of 35 and 63		27.	GCF of 36 and 90	
13.	GCF of 30 and 75		28.	GCF of 28 and 98	
14.	GCF of 42 and 72		29.	GCF of 39 and 91	
15.	GCF of 30 and 28		30.	GCF of 38 and 95	









Lesson 12 6•4

Name \_\_\_\_\_

Date \_\_\_\_\_

### **Lesson 12: Distributing Expressions**

**Exit Ticket** 

Use the distributive property to write the following expressions in expanded form.

1. 2(b+c)

2. 5(7h + 3m)

3. e(f + g)





This work is licensed under a



Lesson 13 6•4

Name \_\_\_\_\_

Date	

### **Lesson 13: Writing Division Expressions**

#### **Exit Ticket**

Rewrite the expressions using the division symbol and as a fraction.

1. The quotient of *m* and 7.

2. Five divided by the sum of *a* and *b*.

3. The quotient of k decreased by 4 and 9.



Writing Division Expressions 10/23/14





Lesson 14 6•4

Name

Date	

### **Lesson 14: Writing Division Expressions**

**Exit Ticket** 

1. Write the division expression in words and as a fraction.

 $(g + 12) \div h$ 

2. Write the following division expression using the division symbol and as a fraction: f divided by the quantity h minus 3.



Writing Division Expressions 10/23/14



#### **Exercise Handout**

#### Set A

- 1.  $5 \div p$
- 2. The quotient of g and h
- w)233.

4.  $\frac{y}{x+8}$ 

- 5. 7 divided by the quantity *a* minus 6
- 6.  $3\overline{)m+11}$

7. 
$$(f + 2) \div g$$

$$8. \quad \frac{c-9}{d+3}$$

#### Set B

1.  $h \div 11$ 

2. The quotient of *m* and *n* 

3.  $5\overline{j}$ 

4. 
$$\frac{h}{m-4}$$

5. f divided by the quantity g minus 11

6.  $18\overline{)a+5}$ 

7. 
$$(y-3) \div x$$

8. 
$$\frac{g+5}{h-11}$$

#### Set C

- 1.  $6 \div k$
- 2. The quotient of j and k
- 3.  $10\overline{)a}$

4. 
$$\frac{15}{f-2}$$

- 5. 13 divided by the sum of h and 1
- 6.  $3\overline{)c+18}$

7. 
$$(h-2) \div m$$

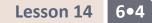
8. 
$$\frac{4-m}{n+11}$$





Date:





Date \_\_\_\_\_

### Lesson 15: Read Expressions in Which Letters Stand for Numbers

#### **Exit Ticket**

- 1. Write two word expressions for each problem using different math vocabulary for each expression.
  - a. 5d 10

b.  $\frac{a}{b+2}$ 

- 2. List five different math vocabulary words that could be used to describe each given expression.
  - a. 3(d-2) + 10

b.  $\frac{ab}{c}$ 







Name

Date \_\_\_\_\_

### Lesson 16: Write Expressions in Which Letters Stand for Numbers

#### **Exit Ticket**

Mark the text by underlining key words, and then write an expression using variables and/or numbers for each of the statements below.

- 1. Omaya picked x amount of apples, took a break, and then picked v more. Write the expression that models the total number of apples Omaya picked.
- 2. A number *h* is tripled and then decreased by 8.
- Sidney brings s carrots to school and combines them with Jenan's j carrots. She then splits them equally among 3. 8 friends.
- 4. 15 less than the quotient of e and d.
- 5. Marissa's hair was 10 inches long, and then she cut *h* inches.







Name

Date	

### **Lesson 17: Write Expressions in Which Letters Stand for Numbers**

#### **Exit Ticket**

Write an expression using letters and/or numbers for each problem below.

1. *d* squared.

- 2. A number *x* increased by 6 and then the sum is doubled.
- 3. The total of *h* and *b* is split into 5 equal groups.
- 4. Jazmin has increased her 45 by m dollars and then spends a third of the entire amount.
- 5. Bill has *d* more than 3 times the number of baseball cards as Frank. Frank has *f* baseball cards.







Lesson 17:

Date:

COMMON CORE

10/23/14

Write Expressions in Which Letters Stand for Numbers.

This work

BY NC-SA	Th

18.

19.

20.

21.

22.

23.

24.

25.

26.

27.

28.

29.

30.

31.

32.

33.

34.

14.08 + 34.27

24.98 + 32.05

76.67 + 40.33

46.14 + 32.86

475.34 + 125.88

561.09 + 356.24

872.78 + 135.86

788.04 + 324.69

467 + 32.78

583.84 + 356

549.2 + 678.09

497.74 + 32.1

741.9 + 826.14

524.67 + 764

821.3 + 106.87

548 + 327.43

108.97 + 268.03

V-NC-SA	This work is licensed under a

### **Addition of Decimals–Round 1**

**Directions:** Determine the sum of the decimals.

1.	1.3 + 2.1	
2.	3.6 + 2.2	
3.	8.3 + 4.6	
4.	14.3 + 12.6	
5.	21.2 + 34.5	
6.	14.81 + 13.05	
7.	32.34 + 16.52	
8.	56.56 + 12.12	
9.	78.03 + 21.95	
10.	32.14 + 45.32	
11.	14.7 + 32.8	
12.	24.5 + 42.9	
13.	45.8 + 32.4	
14.	71.7 + 32.6	
15.	102.5 + 213.7	
16.	365.8 + 127.4	
17.	493.4 + 194.8	

LC	33			0-

Number Correct: \_\_\_\_\_

engage	ıy

Lesson 17 6 1.

2.	5.6 + 3.1	
3.	12.4 + 17.5	
4.	10.6 + 11.3	
5.	4.8 + 3.9	
6.	4.56 + 1.23	
7.	32.3 + 14.92	
8.	23.87 + 16.34	
9.	102.08 + 34.52	
10.	35.91 + 23.8	
11.	62.7 + 34.89	
12.	14.76 + 98.1	
13.	29.32 + 31.06	
14.	103.3 + 32.67	
15.	217.4 + 87.79	
16.	22.02 + 45.8	
17.	168.3 + 89.12	

3.4 + 1.2

**Addition of Decimals–Round 2** 

**Directions:** Determine the sum of the decimals.

NYS COMMON CORE MATHEMATICS CURRICULUM

			Improve	ement:
		18.	67.82 + 37.9	
		19.	423.85 + 47.5	
		20.	148.9 + 329.18	
		21.	4 + 3.25	
		22.	103.45 + 6	
		23.	32.32 + 101.8	

23. 32.32 + 101.824. 62.1 + 0.8925. 105 + 1.45235.91 + 1226. 27. 567.01 + 432.99 28. 101 + 52.329. 324.69 + 567.31 30. 245 + 0.987191.67 + 3.431. 347.1 + 12.8932. 33. 627 + 4.56

0.157 + 4.56

COMMON CORE

Lesson 17: Date:

Write Expressions in Which Letters Stand for Numbers. 10/23/14



Number Correct: \_\_\_\_\_



34.

- 1. Yolanda is planning out her vegetable garden. She decides that her garden will be square. Below are possible sizes of the garden she will create.
  - a. Complete the table by continuing the pattern.

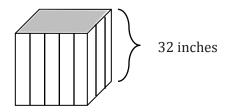
Side length	1 foot	2 feet	3 feet	4 feet	5 feet	x feet
Notation	$1^2 = 1 \cdot 1 = 1$					
Formula	$A = l \cdot w$ $A = 1 \cdot 1$ $A = 1^{2} \text{ ft}^{2}$ $A = 1 \text{ ft}^{2}$					
Representation						

b. Yolanda decides the length of her square vegetable garden will be 17 ft. She calculates that the area of the garden is 34 ft<sup>2</sup>. Determine if Yolanda's calculation is correct. Explain.





2. Yolanda creates garden cubes to plant flowers. She will fill the cubes with soil and needs to know the amount of soil that will fill each garden cube. The volume of a cube is determined by the following formula:  $V = s^3$ , where *s* represents the side length.



a. Represent the volume of the garden cube above using a numerical expression.

b. Evaluate the expression to determine the volume of the garden cube and the amount of soil she will need for each cube.

3. Explain why  $\left(\frac{1}{2}\right)^4 = \frac{1}{16}$ .



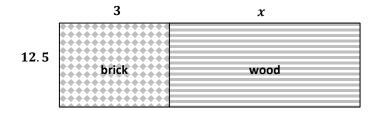
Expressions and Equations 10/23/14






This work is licensed under a <u>Creative Commons Attribution-NonCommercial-ShareAlike 3.0 Unported License</u>

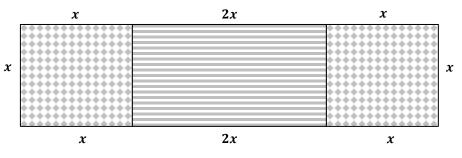
- 4. Yolanda is building a patio in her back yard. She is interested in using both brick and wood for the flooring of the patio. Below is the plan she has created for the patio. All measurements are in feet.
  - a. Create an expression to represent the area of the patio.



b. Yolanda's husband develops another plan for the patio because he prefers the patio to be much wider than Yolanda's plan. Determine the length of the brick section and the length of the wood section. Then, use the dimensions to write an expression that represents the area of the entire patio.



5. The landscaper hired for Yolanda's lawn suggests a patio that has the same measure of wood as it has brick.



- a. Express the perimeter of the patio in terms of *x*, first using addition, and then using multiplication.
- b. Use substitution to determine if your expressions are equivalent. Explain.



Expressions and Equations 10/23/14



This work is licensed under a <u>Creative Commons Attribution-NonCommercial-ShareAlike 3.0 Unported License</u> 6. Elena and Jorge have similar problems and find the same answer. Each determines that the solution to the problem is 24.

Elena:  $(14 + 42) \div 7 + 4^2$ 

Jorge:  $14 + (42 \div 7) + 4^2$ 

a. Evaluate each expression to determine if both Elena and Jorge are correct.

- b. Why would each find the solution of 24? What mistakes were made, if any?
- 7. Jackson gave Lena this expression to evaluate: 14(8 + 12). Lena said that to evaluate the expression was simple; just multiply the factors 14 and 20. Jackson told Lena she was wrong. He solved it by finding the product of 14 and 8, then adding that to the product of 14 and 12.
  - a. Evaluate the expression using each student's method.

Lena's Method	Jackson's Method

b. Who was right in this discussion? Why?





Date \_\_\_\_\_

# Lesson 18: Writing and Evaluating Expressions—Addition and Subtraction

#### **Exit Ticket**

Kathleen lost a tooth today. Now she has lost 4 more than her sister Cara lost.

1. Write an expression to represent the number of teeth Cara has lost. Let K = the number of teeth Kathleen lost.

Expression:

2. Write an expression to represent the number of teeth Kathleen has lost. Let C = the number of teeth Cara lost.

Expression:

3. If Cara lost 3 teeth, how many teeth has Kathleen lost?



Writing and Evaluating Expressions—Addition and Subtraction 10/23/14





Date \_\_\_\_\_

# Lesson 19: Substituting to Evaluate Addition and Subtraction Expressions

#### **Exit Ticket**

Jenna and Allie work together at a piano factory. They both were hired on January 3, but Jenna was hired in 2005, and Allie was hired in 2009.

Year	Allie's Years of Experience	Jenna's Years of Experience
2010		
2011		
2012		
2013		
2014		

a. Fill in the table below to summarize the two workers' experience totals.

b. If both workers continue working at the piano factory, when Allie has *A* years of experience on the job, how many years of experience will Jenna have on the job?

c. If both workers continue working at the piano factory, when Allie has 20 years of experience on the job, how many years of experience will Jenna have on the job?







Lesson 19:

Date:

10/23/14

7.48 - 2.26		21.
58.8 - 43.72		22.
38.99 - 24.74		23.
116.32 - 42.07		24.
46.83 - 35.6		25.
54.8 - 43.66		26.
128.43 - 87.3		27.
144.54 - 42.09		28.
105.4 - 68.22		29.
239.5 - 102.37		30.

#### Subtraction of Decimals–Round 1

**Directions:** Subtract the decimals to determine the difference.

Direct	<b>fions:</b> Subtract the decimals to det	ermine the differe	nce.			
1.	9.4 - 4.1		16	j.	41.72 - 33.9	
2.	7.4 - 3.2		17	<b>'</b> .	354.65 - 67.5	
3.	49.5 - 32.1		18	3.	448.9 - 329.18	
4.	20.9 - 17.2		19	).	8 - 5.38	
5.	9.2 - 6.8		20	).	94.21 - 8	
6.	7.48 – 2.26		21		134.25 — 103.17	
7.	58.8 - 43.72		22	2.	25.8 - 0.42	
8.	38.99 – 24.74		23	3.	115 - 1.65	
9.	116.32 - 42.07		24	1.	187.49 - 21	
10.	46.83 — 35.6		25	5.	345.77 – 248.69	
11.	54.8 - 43.66		26	ō.	108 - 54.7	
12.	128.43 - 87.3		27	7.	336.91 - 243.38	
13.	144.54 - 42.09		28	3.	264 - 0.742	
14.	105.4 - 68.22		29	).	174.38 - 5.9	
15.	239.5 – 102.37		30	).	323.2 - 38.74	

#### Number Correct: \_\_\_\_\_

engage<sup>ny</sup>

COMMON CORE



Substituting to Evaluate Addition and Subtraction Expressions

This work is licensed under a This work is licensed under a Creative Commons Attribution-NonCommercial-ShareAlike 3.0 Unported License.

Lesson 19 **6**●**4** 

Lesson 19:

Date:

COMMON CORE

10/23/14

This work is licensed under a This work is licensed under a Creative Commons Attribution-NonCommercial-ShareAlike 3.0 Unported License.

#### Subtraction of Decimals–Round 2

Directions: Subtract the decimals to determine the difference.

1.	8.4 - 5.4	
2.	5.6 - 3.1	
3.	9.7 - 7.2	
4.	14.3 – 12.1	
5.	34.5 - 13.2	
6.	14.86 - 13.85	
7.	43.27 - 32.14	
8.	48.48 - 27.27	
9.	64.74 - 31.03	
10.	98.36 - 24.09	
11.	33.54 - 24.4	
12.	114.7 - 73.42	
13.	45.2 - 32.7	
14.	74.8 - 53.9	
15.	238.4 - 114.36	

Lesson	19	6•4

٦

16.	14 - 10.32	
17.	43.37 – 28	
18.	24.56 - 18.88	
19.	33.55 – 11.66	
20.	329.56 - 284.49	
21	574.3 - 342.18	
22.	154 - 128.63	
23.	247.1 - 138.57	
24.	12 - 3.547	
25.	1.415 - 0.877	
26.	185.774 - 154.86	
27.	65.251 – 36.9	
28.	144.2 - 95.471	
29.	2.11 - 1.949	
30.	100 - 34.746	

engage<sup>ny</sup>

Substituting to Evaluate Addition and Subtraction Expressions

Number Correct: \_\_\_\_\_ Improvement: \_\_\_\_\_

Date \_\_\_\_\_

# Lesson 20: Writing and Evaluating Expressions—Multiplication and **Division**

#### **Exit Ticket**

Anna charges \$8.50 per hour to babysit. Complete the table, and answer the questions below.

Number of Hours	Amount Anna Charges in Dollars
1	
2	
5	
8	
Н	

Write an expression describing her earnings for working *H* hours. a.

How much will she earn if she works for  $3\frac{1}{2}$  hours? b.

How long will it take Anna to earn \$51.00? с.





Date

# Lesson 21: Writing and Evaluating Expressions—Multiplication and Addition

#### **Exit Ticket**

Krystal Klear Cell Phone Company charges 5.00 per month for service. The company also charges 0.10 for each text message sent.

a. Complete the table below to calculate the monthly charges for various numbers of text messages sent.

Number of Text Messages Sent (T)	Total Monthly Bill in Dollars
0	
10	
20	
30	
Т	

b. If Suzannah's budget limit is \$10 per month, how many text messages can she send in one month?







Date \_\_\_\_\_

## Lesson 22: Writing and Evaluating Expressions—Exponents

#### **Exit Ticket**

1. Naomi's allowance is \$2.00 per week. If she convinces her parents to double her allowance each week for two months, what will her weekly allowance be at the end of the second month (week 8)?

Week Number	Allowance
1	\$2.00
2	
3	
4	
5	
6	
7	
8	
W	

Write the expression that describes Naomi's allowance during week w in dollars. 2.







Date	
------	--

### Lesson 23: True and False Number Sentences

#### **Exit Ticket**

Substitute the value for the variable and state in a complete sentence whether the resulting number sentence is true or false. If true, find a value that would result in a false number sentence. If false, find a value that would result in a true number sentence.

1.  $15a \ge 75$ . Substitute 5 for *a*.

2. 23 + b = 30. Substitute 10 for *b*.

3. 20 > 86 - h. Substitute 46 for *h*.

4.  $32 \ge 8m$ . Substitute 5 for m.







Date	

## Lesson 24: True and False Number Sentences

#### **Exit Ticket**

State when the following equations and inequalities will be true and when they will be false.

- 1. 5*g* > 45
- 2. 14 = 5 + k
- 3. 26 w < 12
- $4. \quad 32 \le a + 8$
- 5.  $2 \cdot h \leq 16$



True and False Number Sentences 10/23/14





Date	

## Lesson 25: Finding Solutions to Make Equations True

**Exit Ticket** 

Find the solution to each equation.

1. 7f = 49

2.  $1 = \frac{r}{12}$ 

3. 1.5 = d + 0.8

4.  $9^2 = h$ 

5. q = 45 - 19

$$6. \quad 40 = \frac{1}{2}p$$



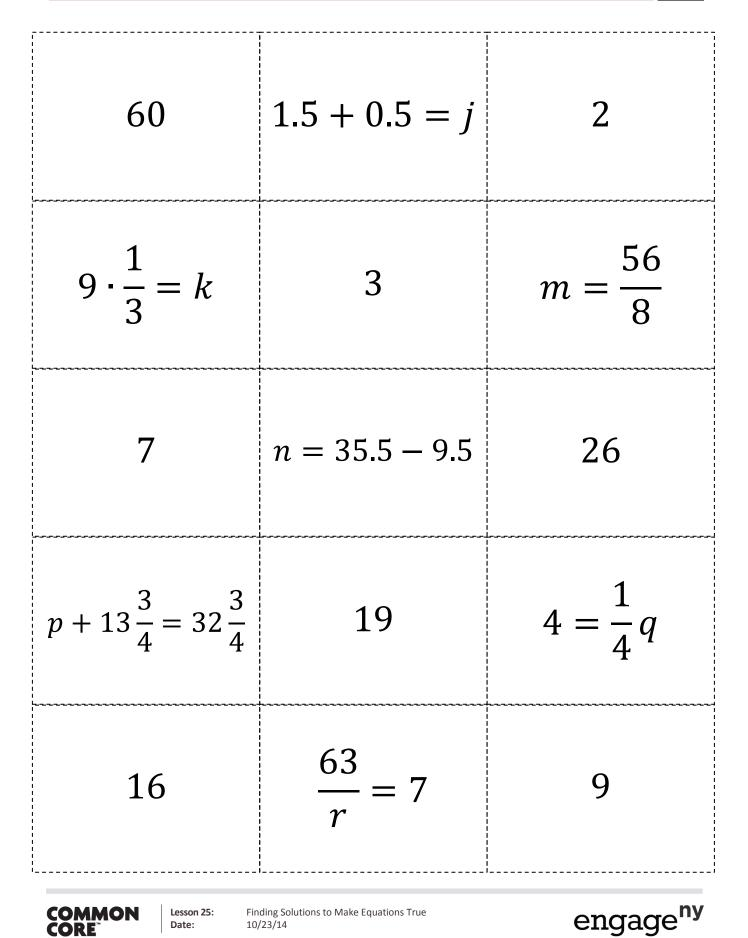
Finding Solutions to Make Equations True 10/23/14





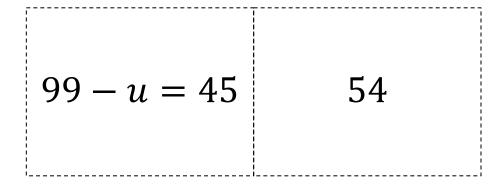
COMMON Lesson 25: Fin	ding Solutions to Make Equations True /23/14	engage <sup>ny</sup>
$9 = \frac{45}{g}$	5	43 = h - 17
13	$32 = 4 \cdot f$	8
d - 10 = 32	42	24 = <i>e</i> + 11
27	$\frac{c}{5} = 3$	15
a + 14 = 36	22	$3^3 = b$













Finding Solutions to Make Equations True 10/23/14





This work is licensed under a Creative Commons Attribution-NonCommercial-ShareAlike 3.0 Unported License.

Lesson 25:

Date:

COMMON CORE

#### **Division of Fractions–Round 1**

**Directions:** Determine the quotients of the fractions.

1.	$\frac{1}{2} \div \frac{3}{5}$
2.	$\frac{5}{6} \div \frac{1}{5}$
3.	$\frac{3}{7} \div \frac{6}{11}$
4.	$\frac{2}{5} \div \frac{8}{9}$
5.	$\frac{1}{6} \div \frac{9}{10}$
6.	$\frac{11}{12} \div \frac{8}{9}$
7.	$\frac{5}{6} \div \frac{10}{13}$
8.	$\frac{7}{8} \div \frac{13}{15}$
9.	$\frac{3}{5} \div \frac{7}{9}$
10.	$\frac{14}{17} \div \frac{13}{20}$
11.	$3\frac{1}{2} \div 4\frac{4}{5}$
12.	$6\frac{1}{5} \div 6\frac{3}{4}$
13.	$2\frac{1}{4} \div 3\frac{1}{8}$
14.	$1\frac{3}{5} \div \frac{7}{8}$
15.	$\frac{1}{5} \div 4\frac{1}{2}$

16.	$6\frac{7}{8} \div 11\frac{2}{3}$	
17.	$5\frac{5}{6} \div 3\frac{1}{2}$	
18.	$10\frac{5}{8} \div 12\frac{3}{7}$	
19.	$9\frac{1}{3} \div 8\frac{2}{5}$	
20.	$\frac{3}{4} \div 6\frac{7}{10}$	
21.	$2\frac{1}{3} \div 3\frac{5}{6}$	
22.	$2\frac{4}{5} \div 7\frac{9}{10}$	
23.	$5\frac{8}{9} \div 3\frac{3}{5}$	
24.	$12\frac{5}{9} \div 5$	
25.	$1\frac{5}{6} \div 2\frac{6}{7}$	
26.	$10 \div 5\frac{8}{9}$	
27.	$14\frac{3}{5} \div 10$	
28.	$7\frac{9}{11} \div 1\frac{9}{10}$	
29.	$15\frac{2}{3} \div 24$	
30.	$32 \div 12\frac{6}{7}$	



Finding Solutions to Make Equations True

10/23/14



Number Correct: \_\_\_\_\_

Lesson 25:

Date:

COMMON CORE

#### **Division of Fractions–Round 2**

**Directions:** Determine the quotients of the fractions.

1.	$\frac{1}{2} \div \frac{3}{4}$	
2.	$\frac{3}{5} \div \frac{1}{7}$	
	$\frac{5}{6} \div \frac{1}{8}$	
3.		
4.	$\frac{3}{8} \div \frac{5}{9}$	
5.	$\frac{1}{4} \div \frac{2}{5}$	
6.	$\frac{7}{8} \div \frac{9}{10}$	
7.	$\frac{8}{11} \div \frac{4}{5}$	
8.	$\frac{5}{6} \div \frac{7}{12}$	
9.	$\frac{3}{4} \div \frac{8}{9}$	
10.	$\frac{7}{11} \div \frac{4}{7}$	
11.	$1\frac{3}{4}\div\frac{1}{2}$	
12.	$\frac{1}{10} \div 2\frac{3}{4}$	
13.	$5\frac{2}{3}\div\frac{7}{9}$	
14.	$\frac{5}{6} \div 6\frac{1}{2}$	
15.	$\frac{6}{7} \div 2\frac{1}{3}$	

	Improve	ement:
16.	$\frac{7}{8} \div 2\frac{1}{4}$	
17.	$\frac{3}{4} \div 2\frac{3}{5}$	
18.	$4\frac{1}{5} \div 2\frac{1}{3}$	
19.	$4\frac{3}{8} \div \frac{2}{7}$	
20.	$\frac{4}{5} \div 2\frac{1}{8}$	
21.	$1\frac{1}{2} \div 3\frac{5}{6}$	
22.	$3\frac{2}{3} \div 2\frac{1}{4}$	
23.	$4\frac{3}{5} \div 1\frac{3}{4}$	
24.	$7\frac{1}{2} \div 6\frac{1}{3}$	
25.	$3\frac{4}{5} \div 2\frac{9}{10}$	
26.	$3\frac{5}{6} \div 2\frac{1}{2}$	
27.	$3\frac{3}{4} \div 4\frac{1}{8}$	
28.	$5 \div 4\frac{5}{6}$	
29.	$3\frac{1}{4} \div 2$	
30.	$8 \div 5\frac{1}{3}$	

engage<sup>ny</sup>

Finding Solutions to Make Equations True

10/23/14





#### Number Correct: \_\_\_\_\_ .

Date \_\_\_\_\_

## Lesson 26: One-Step Equations—Addition and Subtraction

#### **Exit Ticket**

1. If you know the answer, state it. Then use a tape diagram to demonstrate why this is the correct answer. If you do not know the answer, find the solution using a tape diagram.

j + 12 = 25

2. Find the solution to the equation algebraically. Check your answer.

k - 16 = 4



One-Step Equations—Addition and Subtraction 10/23/14





Date \_\_\_\_\_

## Lesson 27: One-Step Equations—Multiplication and Division

#### **Exit Ticket**

Calculate the solution to each equation below using the indicated method. Remember to check your answers.

1. Use tape diagrams to find the solution of  $\frac{r}{10} = 4$ .

2. Find the solution of 64 = 16u algebraically.

3. Use the method of your choice to find the solution of 12 = 3v.



One-Step Equations—Multiplication and Division 10/23/14





Date \_\_\_\_\_

## Lesson 28: Two-Step Problems—All Operations

#### **Exit Ticket**

Use tape diagrams and equations to solve the problem with visual models and algebraic methods.

Alyssa is twice as old as Brittany, and Jazmyn is 15 years older than Alyssa. If Jazmyn is 35 years old, how old is Brittany? Let a represent Alyssa's age in years and b represent Brittany's age in years.







YS	YS COMMON CORE MATHEMATICS CURRICULUM			
di	tion of Decimals I–Round 1			
ect	ions: Determine the sum of the de	ecimals.		
	1.3 + 2.1			
	3.6 + 2.2			
	8.3 + 4.6			
	14.3 + 12.6			
	21.2 + 34.5			
	14.81 + 13.05			
	32.34 + 16.52			
	56.56 + 12.12			
	78.03 + 21.95			

18.	14.08 + 34.27	
19.	24.98 + 32.05	
20.	76.67 + 40.33	
21.	46.14 + 32.86	
22.	475.34 + 125.88	
23.	561.09 + 356.24	
24.	872.78 + 135.86	
25.	788.04 + 324.69	
26.	467 + 32.78	
27.	583.84 + 356	
28.	549.2 + 678.09	
29.	497.74 + 32.1	
30.	741.9 + 826.14	
31.	524.67 + 764	
32.	821.3 + 106.87	
33.	548 + 327.43	
34.	108.97 + 268.03	

#### Add

#### Dire

32.14 + 45.32

14.7 + 32.8

24.5 + 42.9

45.8 + 32.4

71.7 + 32.6

102.5 + 213.7

365.8 + 127.4

493.4 + 194.8

1.

2.

3.

4.

5.

6.

7.

8.

9.

10.

11.

12.

13.

14.

15.

16.

17.

				Nu
10	ecimals.			
		18.	14.08 + 34.27	
		19.	24.98 + 32.05	
		20.	76.67 + 40.33	

umber Correct: \_\_\_\_





Two-Step Problems—All Operations

10/23/14

Date:

COMMON CORE Lesson 28:



COMMON CORE

#### **Addition of Decimals I–Round 2**

**Directions:** Determine the sum of the decimals.

		[]
1.	3.4 + 1.2	
2.	5.6 + 3.1	
3.	12.4 + 17.5	
4.	10.6 + 11.3	
5.	4.8 + 3.9	
6.	4.56 + 1.23	
7.	32.3 + 14.92	
8.	23.87 + 16.34	
9.	102.08 + 34.52	
10.	35.91 + 23.8	
11.	62.7 + 34.89	
12.	14.76 + 98.1	
13.	29.32 + 31.06	
14.	103.3 + 32.67	
15.	217.4 + 87.79	
16.	22.02 + 45.8	
17.	168.3 + 89.12	

Number Correct: \_\_\_\_\_

Improvement: \_\_\_\_\_

18.	67.82 + 37.9	
19.	423.85 + 47.5	
20.	148.9 + 329.18	
21.	4 + 3.25	
22.	103.45 + 6	
23.	32.32 + 101.8	
24.	62.1 + 0.89	
25.	105 + 1.45	
26.	235.91 + 12	
27.	567.01 + 432.99	
28.	101 + 52.3	
29.	324.69 + 567.31	
30.	245 + 0.987	
31.	191.67 + 3.4	
32.	347.1 + 12.89	
33.	627 + 4.56	
34.	0.157 + 4.56	



Lesson 28:

Date:



Two-Step Problems—All Operations

10/23/14

Date

### Lesson 29: Multi-Step Problems—All Operations

#### **Exit Ticket**

Solve the problem using tables and equations, and then check your answer with the word problem. Try to find the answer only using two rows of numbers on your table.

A pet store owner, Byron, needs to determine how much food he needs to feed the animals. Byron knows that he needs to order the same amount of bird food as hamster food. He needs four times as much dog food as bird food and needs half the amount of cat food as dog food. If Byron orders 600 packages of animal food, how much dog food does he buy? Let *b* represent the number of packages of bird food Byron purchased for the pet store.



Multi-Step Problems—All Operations 10/23/14





Date
------

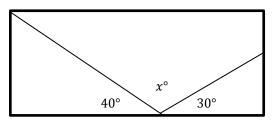
## Lesson 30: One-Step Problems in the Real World

#### **Exit Ticket**

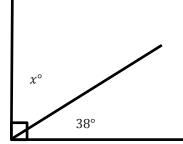
Write an equation, and solve for the missing angle in each question.

1. Alejandro is repairing a stained glass window. He needs to take it apart to repair it. Before taking it apart, he makes a sketch with angle measures to put it back together.

Write an equation, and use it to determine the measure of the unknown angle.



 Hannah is putting in a tile floor. She needs to determine the angles that should be cut in the tiles to fit in the corner. The angle in the corner measures 90°. One piece of the tile will have a measure of 38°. Write an equation, and use it to determine the measure of the unknown angle.





One-Step Problems in the Real World 10/23/14



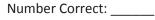


#### Subtraction of Decimals—Round 1

**Directions:** Subtract the decimals to determine the difference.

1.	9.4 - 4.1	
2.	7.4 – 3.2	
3.	49.5 - 32.1	
4.	20.9 - 17.2	
5.	9.2 - 6.8	
6.	7.48 – 2.26	
7.	58.8 - 43.72	
8.	38.99 - 24.74	
9.	116.32 - 42.07	
10.	46.83 - 35.6	
11.	54.8 - 43.66	
12.	128.43 – 87.3	
13.	144.54 - 42.09	
14.	105.4 - 68.22	
15.	239.5 – 102.37	

16.	41.72 - 33.9	
17.	354.65 — 67.5	
18.	448.9 - 329.18	
19.	8 – 5.38	
20.	94.21 - 8	
21.	134.25 – 103.17	
22.	25.8 - 0.42	
23.	115 – 1.65	
24.	187.49 – 21	
25.	345.77 – 248.69	
26.	108 - 54.7	
27.	336.91 – 243.38	
28.	264 - 0.742	
29.	174.38 – 5.9	
30.	323.2 - 38.74	



Lesson 30



6•4

Lesson 30:

Date:

COMMON CORE



One-Step Problems in the Real World

10/23/14

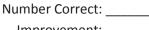
COMMON CORE

#### Subtraction of Decimals—Round 2

Directions: Subtract the decimals to determine the difference.

1.	8.4 - 5.4	
2.	5.6 – 3.1	
3.	9.7 – 7.2	
4.	14.3 – 12.1	
5.	34.5 – 13.2	
6.	14.86 – 13.85	
7.	43.27 – 32.14	
8.	48.48 - 27.27	
9.	64.74 - 31.03	
10.	98.36 – 24.09	
11.	33.54 - 24.4	
12.	114.7 – 73.42	
13.	45.2 – 32.7	
14.	74.8 – 53.9	
15.	238.4 - 114.36	

	Improve	ement:
16.	14 - 10.32	
17.	43.37 – 28	
18.	24.56 - 18.88	
19.	33.55 – 11.66	
20.	329.56 - 284.49	
21.	574.3 - 342.18	
22.	154 - 128.63	
23.	247.1 - 138.57	
24.	12 - 3.547	
25.	1.415 - 0.877	
26.	185.774 - 154.86	
27.	65.251 – 36.9	
28.	144.2 - 95.471	
29.	2.11 - 1.949	
30.	100 - 34.746	





Lesson 30:

Date:



One-Step Problems in the Real World

10/23/14

## **Lesson 31: Problems in Mathematical Terms**

#### **Exit Ticket**

For each problem, determine the independent and dependent variables, write an equation to represent the situation, and then make a table with at least 5 values that models the situation.

1. Kyla spends 60 minutes of each day exercising. Let d be the number of days that Kyla exercises, and let m represent the total minutes of exercise in a given time frame. Show the relationship between the number of days that Kyla exercises and the total minutes that she exercises.

	Independent Variable
	Dependent Variable
	Equation

2. A taxicab service charges a flat fee of \$8 plus an additional \$1.50 per mile. Show the relationship between the total cost and the number of miles driven.

Independent Variable
Dependent Variable
Equation



Problems in Mathematical Terms 10/23/14





Name\_

## Lesson 32: Multi-Step Problems in the Real World

#### **Exit Ticket**

Determine which variable is the independent variable and which variable is the dependent variable. Write an equation, make a table, and plot the points from the table on the graph.

Enoch can type 40 words per minute. Let w be the number of words typed and m be the number of minutes spent typing.

	Independent variable
	Dependent variable
	Equation




Lesson 32: Date: Multi-Step Problems in the Real World 10/23/14





Date	

## **Lesson 33: From Equations to Inequalities**

#### **Exit Ticket**

Choose the number(s), if any, that make the equation or inequality true from the following set of numbers:  $\{3, 4, 7, 9, 12, 18, 32\}$ .

1.  $\frac{1}{3}f = 4$ 

2.  $\frac{1}{3}f < 4$ 

3. m + 7 = 20

4.  $m + 7 \ge 20$ 



From Equations to Inequalities 10/23/14





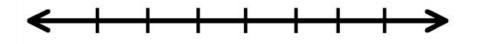
Date \_\_\_\_\_

## Lesson 34: Writing and Graphing Inequalities in Real-World Problems

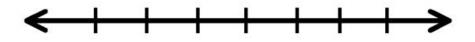
#### **Exit Ticket**

For each question, write an inequality. Then, graph your solution.

1. Keisha needs to make at least 28 costumes for the school play. Since she can make 4 costumes each week, Keisha plans to work on the costumes for at least 7 weeks.



2. If Keisha has to have the costumes complete in 10 weeks or fewer, how will our solution change?





Writing and Graphing Inequalities in Real-World Problems 10/23/14






This work is licensed under a <u>Creative Commons Attribution-NonCommercial-ShareAlike 3.0 Unported License.</u>

Date

- 1. Gertrude is deciding which cell phone plan is the best deal for her to buy. Super Cell charges a monthly fee of \$10 and also charges \$0.15 per call. She makes a note that the equation is M = 0.15C + 10, where M is the monthly charge, in dollars, and C is the number of calls placed. Global Cellular has a plan with no monthly fee, but charges \$0.25 per call. She makes a note that the equation is M = 0.25C, where M is the monthly charge, in dollars, and C is the number of calls placed. Both companies offer unlimited text messages.
  - a. Make a table for both companies showing the cost of service, M, for making from 0 to 200 calls per month. Use multiples of 20.

Number of Calls, C	Super Cell <i>M</i> = 0. 15 <i>C</i> + 10	Global Cellular $M = 0.25C$

b. Construct a graph for the two equations on the same graph. Use the number of calls, C, as the independent variable, and the monthly charge, in dollars, M, as the dependent variable.





Module 4: **Expressions and Equations** 10/23/14

engage<sup>ny</sup>

Date:



c. Which cell phone plan is the best deal for Gertrude? Defend your answer with specific examples.

- Sadie is saving her money to buy a new pony, which costs \$600. She has already saved \$75. She earns \$50 per week working at the stables and wonders how many weeks it will take to earn enough for a pony of her own.
  - a. Make a table showing the week number, *W*, and total savings, in dollars, *S*, in Sadie's savings account.

Number of Weeks						
Total Savings						

b. Show the relationship between the number of weeks and Sadie's savings using an expression.

c. How many weeks will Sadie have to work to earn enough to buy the pony?



Expressions and Equations 10/23/14





- 3. The elevator at the local mall has a weight limit of 1,800 pounds and requires that the maximum person allowance be no more than nine people.
  - a. Let *x* represent the number of people. Write an inequality to describe the maximum allowance of people allowed in the elevator at one time.

b. Draw a number line diagram to represent all possible solutions to part (a).

c. Let *w* represent the amount of weight, in pounds. Write an inequality to describe the maximum weight allowance in the elevator at one time.

d. Draw a number line diagram to represent all possible solutions to part (c).

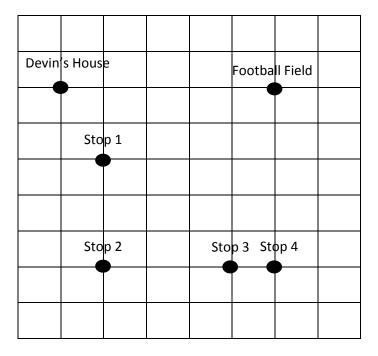


Expressions and Equations 10/23/14





4. Devin's football team carpools for practice every week. This week is his parents' turn to pick up team members and take them to the football field. While still staying on the roads, Devin's parents always take the shortest route in order to save gasoline. Below is a map of their travels. Each gridline represents a street and the same distance.



Devin's father checks his mileage and notices that he drove 18 miles between his house and Stop 3.

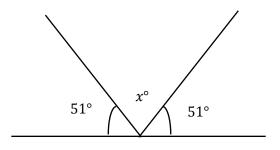
- a. Create an equation and determine the amount of miles each gridline represents.
- b. Using this information, determine how many total miles Devin's father will travel from home to the football field, assuming he made every stop. Explain how you determined the answer.
- c. At the end of practice, Devin's father dropped off team members at each stop and went back home. How many miles did Devin's father travel all together?





engage<sup>ny</sup>

5. For a science experiment, Kenneth reflects a beam off a mirror. He is measuring the missing angle created when the light reflects off the mirror. (Note: Figure is not drawn to scale.)



Use an equation to determine the missing angle, labeled x in the diagram.



Expressions and Equations 10/23/14

